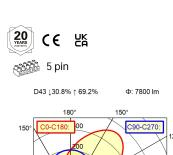
Wall-mounted luminaire ZERA.bed **ZEW 9000/VTL/D**

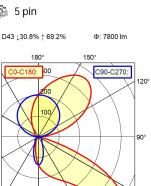
114492000-00812998








cd / klm





Work equipment Power supply unit

Connected load 220 - 240 V; AC; 50 Hz; 60 Hz

Power consumption ca. 95 W

Luminous flux approx. 8.890 lm Luminous efficiency 1) approx. 93 lm/W Light type/-color adjustable white Colour temperatur approx. 3.000 - 6.500 K

Color rendering index CRI ≥ 80 Light distribution Direct/indirect **Chromaticity tolerance LED** < 3 SDCM Glare control Diffusor System of protection/Class IP 20; I Technology Switchable

Housing Sectional aluminium; Anodised; Aluminium

coloured anodised

Light source cover Acrylic (PMMA); White opal

Mains lead Connector; 5 pin Design mounted version **Fastening** Wall bracket

25 °C Maximum ambient temperature

Life expectancy LED L80B50 50.000h 4013330146245 EAN Weight without/incl. packaging ca. 6,9 kg; 8,9 kg

Packaging dimensions ca. 133 mm; 400 mm; 1.185 mm

General light, indirect, 3000K-6500K, Ra≥80; **Special features**

Reading light, direct, 2700K, Ra≥90; Examination light; direct; 4000K; 36W; Ra≥95; R9≥50; DIN EN 60598-2-25; External control device required for DALI Device Type 6; Biodynamic light VTL

For luminaires with separate control gear, the luminous efficacy refers to the luminaire head without control g