
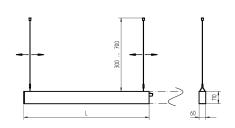
Suspended luminaire IDOO.line ILP 6000/VTL/D

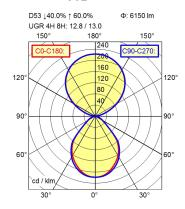
114291000-00806457











Light source LED

Work equipment Electronic ballast

Connected load 220 - 240 V; 50 Hz; 60 Hz

Power consumptionca. 63 WStandbyca. 0,25 WPower factorenv. 0,980Luminous fluxapprox. 6.150 lmLuminous efficiency 10approx. 97 lm/WLight type/-colorCold white

Colour temperatur approx. 2.700 - 6.500 K

Color rendering index $CRI \ge 90$

Light distribution Direct/indirect; approx. 40 %

Chromaticity tolerance LED< 3 SDCMGlare controlPrism apertureLuminance (L65) $\leq 2.700 \text{ cd/m}^2$

UGR class (4H 8H; EN 12464-1) \leq 16 System of protection/Class IP 40

Technology Continuously dimmable

Operation External

HousingSectional aluminium; WhiteLight source coverAcrylic (PMMA); Clear

Dimming Range 3-100%

Mains lead ca. 2 m; With free stranded wires; Start luminaire

FasteningSteel cable 0.3 - 0.7 mLife expectancy LEDL90B50 50.000h

Energy efficiency class C

EAN 4013330038816
Weight without/incl. packaging ca. 8 kg; 10,3 kg
Dimensions (dimensional drawing) L=2250mm

Packaging dimensions ca. 2.410 mm; 190 mm; 120 mm

Special features Flicker-free; Start luminaire with mair

Flicker-free; Start luminaire with mains connection; DALI Load 1x; Suitable as emergency lighting; Through-wired, up to 18 m on one mains connection; Mechanical and electrical connection of the individual modules without tools; External control required for Dali Device type 8; Constant colour temperature over the whole dimming range; Constant luminous flux between 2700 and 6500 K; Specified values at approx. 4000 K

For luminaires with separate control gear, the luminous efficacy refers to the luminaire head without control g